Solargiga Energy GiGa 2

JMPV-X1/54-410~420(R)

CELL TYPE

MONO-CRYSTALLINE CONVENTIONAL HALF-CUT MODULE

Maximum Efficiency Maximum Power Power Tolerance

420W

21.51%

0~+5W





P Type/MBB/Monocrystalline/Half-Cell

HIGH EFFICIENCY, HIGH GENERATION

Based on 182mm wafer, more uniform current collection capability, Half-Cell design reduces internal current and internal loss and improves output of module power.



EXCELLENT ANTI-PID PERFORMANCE

Cell manufacturing technology optimization and materials control will help reduce PID degradation rate to the minimum.



SUPPORT 1500V SYSTEM



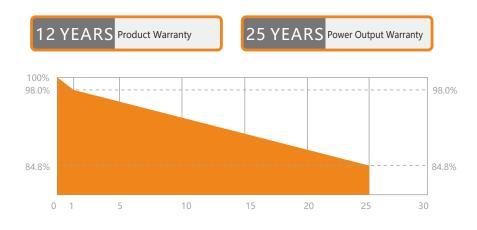


Increase the number of system modules in series, reduce overall cost of terminal power plant.



STRONG MECHANICAL LOAD CAPACITY

Withstand snow pressure up to 5400Pa on the front face and wind pressure up to 2400Pa on the rear face.





- IEC 61215 / IEC 61730
- IEC 62804: Anti-PID Test
- IEC 61701: Salt Spray Test
- IEC 62716: Ammonia Corrosion Test
- IEC 60068-2-68 : Dust and Sand Test





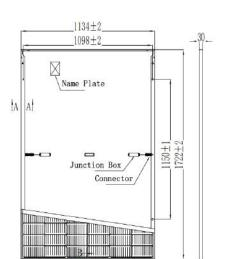
Founded in 2000, Solargiga Energy Holdings Limited ('Solargiga Energy', HKEX:00757.HK), is a renewable energy company which combines the business of the whole mono-crystalline industrial chain covering R&D manufacturing, photovoltaic application and global marketing. It 's committed to provide PV products, technical support and integrated system solution for global customers.

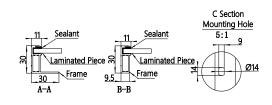
MONO-CRYSTALLINE CONVENTIONAL HALF-CUT MODULE JMPV-X1/54-410~420(R)

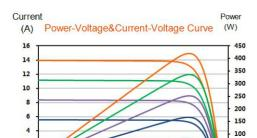
MODEL NUMBER	JMPV->	<1/54-410~420	(R)
ELECTRICAL PARAMETERS (STC)			
Max Power (Pmax/W)	410	415	420
Max Power Voltage(Vmp/V)	31.30	31.49	31.68
Max Power Current (Imp/A)	13.10	13.18	13.26
Open Circuit Voltage(Voc/V)	37.79	38.08	38.32
Short Circuit Current (Isc/A)	13.81	13.87	13.95
Module Efficiency (%)	21.00	21.25	21.51

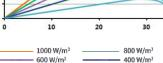
STC(Standard Test Condition): AM1.5, Irradiance 1000W/m, Cell Temperature 25°C

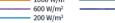
ELECTRICAL PARAMETERS (NMOT)			
Max Power (Pmax/W)	307.55	311.11	315.08
Max Power Voltage(Vmp/V)	29.18	29.35	29.53
Max Power Current (Imp/A)	10.54	10.60	10.67
Open Circuit Voltage(Voc/V)	35.81	36.09	36.32
Short Circuit Current (Isc/A)	11.20	11.25	11.31





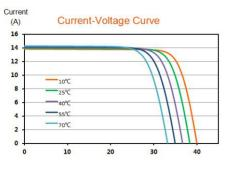






2

0



NMOT(Nominal Module Operating Temperature): Irradiance 800W/m Ambient Temperature 20°C, Wind Speed 1m/s **TEMPERATURE CHARACTERISTICS**

Cell Operating Temperature	42.5±2℃
Temperature Coefficient of Isc	0.054%/ ℃
Temperature Coefficient of Voc	- 0.262%/ ℃
Temperature Coefficient of Pmax	- 0.341%/ ℃

MECHANICAL PARAMETERS		
Cell Type	P Type/MBB/Monocrystalline/Half-Cell	
Number of Cells	108 (6×9×2)	
Weight	20.7±1.0kg	
Dimension	1722×1134×30mm	
Glass	3.2mm Tempered Coated Glass	
Encapsulating Material	EVA	
Backsheet	Fluorinated Backsheet/Fluorine-free Backsheet	
Frame	Anodized Aluminum	
Junction Box	Protection Degree IP68	
Cable	4.0 mm ² /+350,-250mm or Customized Length	
OPERATING CONDITIONS		
Max System Voltage	1500V	
Operating Temperature	-40°C∼+85°C	
Max Series Fuse Rating	25A	
Front Face Static Load	5400Pa	
(snow etc) Rear Face Static Load (wind etc)	2400Pa	
Installation should strictly obe	v the installation Manual of Solargiga Energy	

Installation should strictly obey the installation Manual of Solargiga Energy.

PACKING INFORMATION

36pcs/pallet	936pcs/40'HQ

*Power Test Uncertainty +/-3%



Sales HOT-line : (86)0416 508 1599 E-mail : sales@jz.solargiga.com

Xihai Industry Park, Economic and Technical Development Zone, Jinzhou, Liaoning Province, China.

Note: Electrical parameters are only used for comparison between different types of modules.Due to product innovation , Solargiga Energy reserves the right to adjust the information in this datasheet at any time without prior notice. The technical data in this datasheet may be slightly deviated. Customer shall obtain the latest version of the datasheet when signing contract and making it an integral part of the binding contract signed by both parties.



50

0

40